# **ROBOTS AND AUTOMATION SYSTEMS** Reliable and Fast Part Handling

### world of innovation



# **WITTMANN ROBOTS** Leading Worldwide with the Best Technology



Decades of application experience, innovative developments and more than 35,000 produced units have made the WITTMANN robots what they are today – the best robots for the plastics industry! Well planned detailed solutions and state-of-the art components allow highest reliability, shortest cycles and long intervals between maintenance.

#### **BUS technology**

All sensors/actuators at the robot are directly wired to the intelligent control card under the robot hood.

#### Advantages

- » Central operation via TeachBox.
- » Simple extension; adaptability.

#### Demolding stroke (X-axis)

A large aluminum extrusion provides a stiff, vibration free foundation. The vertical arm is directly flanged on the cross tube. The linear bearings for horizontal stroke and demolding stroke are positioned in the main carriage next to each other to allow for high speed operation.

Willmann

#### Advantages

- Reduction of vibrations.
- Most precise insertion/removal.

**Powerful servo drive** Servo drives are used on all main axes.

#### Horizontal stroke

#### (Z-axis)

95% of all robots are working using a rack and pinion drive. This is avoiding expansions of the drive belt when acceleration an decelaration are taking place. Optimal lubrication and life span of the drive system due to the pinion's placement within a grease cage.

#### Advantage

Expansion of the drive belt is avoided, especially in case of long strokes.

#### Vertical stroke (Y-axis)

Massive aluminum or steel execution depending on the dimensions of the units. Always driven via rack and pinion drive or drive belt, telescopic axes are driven by a combination of both.

#### Advantages

- » Torsional stiffness through high-strength construction.
- B-axes can be directly integrated into the profile.
- Possibility of placing the compressed air supply and the control lines internally.

#### **Rail guides** Low-maintenance execution for lubrication intervals of about 1 year.

#### Additional rotational axes (optional)

- » A-Servo or pneumatic.
- » B-Servo 0-270°.

#### Advantage

The point of the removal activity is easily changeable from the nozzle side to the ejection side.

#### Swivel axis (C-axis) For nearly all scales equipped with locking bolts. This avoids the deviation when a decrease in pressure occurs.

### THE INNOVATIVE ROBOT CONCEPT

# We have a wide range of robots that will meet the best of any of your design needs.

#### Kick-forward design

- » No moving parts behind platen.
- » Clearance for obstructions such as dryer hoppers, catwalks, building columns.

#### Kick-back design

- » Heavier payload.
- » Less overall height.
- » Allows for oversized end-of-arm tool.







### **INTEGRATED CONTROL CABINET**

Use of state-of-the-art compact servo modules integrated on the robot itself eliminates the need for an external control cabinet. The integrated control cabinet is mounted behind the horizontal axis for valuable space savings in the molding shop.

- » Space saving.
- » Short motor and encoder cables.
- » Less cables and connections to fail.
- » Highest reliability of robot operation.

The integrated control cabinet allows electrical connection of external I/O-modules via a bus cable for the direct control of all attached peripheral equipment.

### W8 pro Robot Series

### Willmann

# The new **pro** series takes the WITTMANN **W8** robot series to a whole new level of performance. – Countless improvements guarantee the highest efficiencies.

- » Rugged design of the robot.
- » Modularity of the robot mechanics and of the drive and control system architecture.
- » The elaborate modular WITTMANN robot design allows for an optimal cost/performance ratio.

#### Advantages

- » Reinforced profiles for higher load rating and longer durability.
- » ambiLED indicator lamp for simple display of the robot'sb operating modes.
- » EcoVacuum: synchonized vacuum for optimizing the consumption of pressurized air.
- » Minimized number of cables in the cable chain through innovative decentralized arrangement of the electronic components.
- » Reduced noise emission through optimized cable chain.
- » Integrated energy storage for higher energy efficiency, creating typical savings of 20%.
- » Integrated connection technology for vacuum/gripper circuits.





### FEATURES

**ambiLED** indication lamp shows three different operating modes.

- 1. Green signal: robot works in automatic mode.
- 2. Blue signal: manual intervention is necessary.
- 3. Red signal: safety door open.
- » Integrated connection technology for vacuum and gripper circuits.
- » Optimized cable chain.
- » Integrated control cabinet
- » For minimizing the space requirements beside the injection molding machine.









### R8 Robot Control and TeachBox

The control offers the user a comfortable graphical user interface via the touch-screen **TeachBox** for direct selection of all functions. To avoid unintended operation, the **TeachBox** can be unplugged from the sub-pendant which contains the main operating functions of the robot. Teach programs can either be saved via the integrated USB-port – on the memory stick provided – or on an integrated flash card memory.

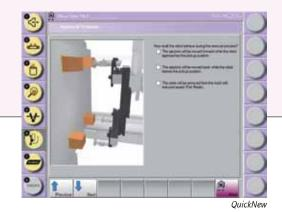
#### Advantages

- » Shortest training time for personnel.
- » Free programming of every robot operation.
- » Infinite diagnostic possibilities of the robot functions.
- » Integrated observation of maintenance intervals.
- » Different programming levels for the respective user profile.

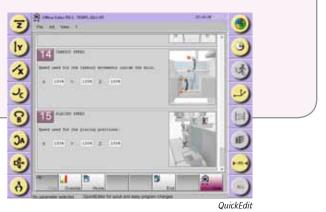
### TOTAL FLEXIBILITY

The control system offers 2 levels of operator interface as standard.

**QuickEdit** for the modification of a few select commands and, **TextEditor** for ultimate programming freedom. This allows any arbitrary robot sequence to be programmed via simple, intuitive menu navigation. Neither editor needs command codes, the designated functions are executed directly at the robot and are transferred via one keystroke into the program. The naming of the peripheral inputs and outputs, cylinders, grippers, and vacuum cycles facilitates the readability and allows for a clearly arranged program structure. Pick & Place and other simple programs can be defined using the new **QuickNew** function. **QuickNew** is an animated programming tool that supports the user in setting up a **QuickEdit** program.







- » Ethernet interface for the connection to a companywide intranet or internet.
- » *EcoMode*: automatic optimization of axes velocities outside of the mold for smooth operation of the robot.
- » Patented \* *SmartRemoval* function: shortest part removal time through acceleration of the vertical arm during mold-open motion. [\**SmartRemoval* Patents: EP 2560802B, US 9387614 CN 102858515]
- » Freely programmable safety areas: the user can define the areas of robot motion to avoid collisions with components of the IMM during manual mode.
- » *iVac*: allows programming of limit values for the vacuum in order to provide part pecognition in the end-of-arm-tooling.



# Net8 Sprue Picker Control

Wittmann

- » For WP80 sprue picker.
- » Easy to use interface with graphical LCD display. Arrangement of buttons and symbols is similar to the CNC **TeachBox** for easier use by the operators.
- » Simple sequence start.
- » Simple Teach-In programming of the entire program sequence, including all movements, strokes, time settings and molding machine interface.
- » 4 standard programs for easy setup.
- » Up to 50 additional individual programs can be taught and stored.
- » Standard molding machine interface (SPI & E12).
- » Full diagnostics with text error messages.
- » The same languages as with the R8 control are available.



# **SMALL ROBOTS** Clamping Forces from 20 to 300 Tons

In this range, WITTMANN offers robots of both concepts, units with fixed and moving demolding axis, but in most cases devices with fixed axis.

#### » W808/818

The universal robot providing flexible automation for your current and future requirements on smaller molding machines.

High performance robots featuring servo motor drives for all three main axes.

Optional rotational axes allow additional flexibility.

Extremely smooth operation with lowest noise.

Minimum part removal times are essential for the highest productivity of the automation cell e.g. production of thin wall components. The vertical arms of the **W818** and **W818T** model robots are stiff but lightweight ribreinforced aluminum profiles, driven via belt by a servo motor, thus reducing the moving mass.

#### » W821

The vertical arm consists of a rigid aluminum extrusion and guided by heavy-duty linear bearings and driven by a servomotor via belt to allow high speeds and short removal times. As a variation of the **W821**, the **W831** model with an extended demolding stroke of up to 800 mm is available.

» W823

Telescopic vertical axis: the gripper is mounted in front of the telescopic arm allowing for a very short length, for minimum overall height and fast movements.



Design is comparable to the **W818** unit. Longer demolding axis for tandem molds. Offers the possibility of a double arm allowing to remove the sprue separately (3-platen-mold). The long X-axis is designed to also execute preparation steps.



# **MIDDLE SERIES** Clamping Forces from 300 to 1,200 Tons



W822

W832 pro

W833 pro

Middle series robots are primarily units that are equipped with a moving demolding stroke. In the first line, this is due to the more complex grippers that are used within this range, and also to the need of keeping the overall height of the system rather compact.

» W822

Rack and pinion drive for the vertical axis. The **W822** can handle 15 kg of payload on strokes of either 1,000 mm or 1,200 mm and 12 kg when fitted with the 1,400 mm axis option.

#### » W832 pro

The vertical arm is a rigid aluminum extrusion with two high load linear bearings and a maximum length of 1,600 mm (63"). Designed for payloads of 30 kg (77 lbs.) and offering a high torque C-axis rotation for placing. A popular robot for insert jobs.

» W833 pro

Gripper and part weight of 20 kg (44 lbs.) with a maximum vertical stroke of 1,800 mm (71"). Therefore best suited for flexible automation on injection molding machines up to approximately 900 tons.

# **LARGE ROBOTS** Clamping Forces from 1,200 to 4,000 Tons

Large units are based nearly exclusively on the technology of the moving X-axis. In the first line, this is due to the massive grippers and additional rotating axes. As parts of automation cells, these units often are working together with more compact models to execute preparation or post-processing steps.

#### » W842 pro

For greater payload and versatility around molding machines of up to 800 tons of clamping force.

#### » W843 pro

The larger more substantial main beam and double walled kick stroke extrusion for payloads of 30 kg (66 lbs.) and vertical strokes up to 2,600 mm (102") for palletizing on pallets located on the shop floor.

#### » W853 pro

For payloads of 40 kg (88 lbs.). The first robot with rack-and-pinion drive and steel profile at the demolding axis. The vertical telescopic axis is composed of a newly developed steel-aluminum combination.

» W863 pro

For payloads of 60 kg (132 lbs.). All main axes are made of steel, thus the highest rigidity is guaranteed. This robot is often used with injection molding machines of 1,600-2,400 t of clamping force.

#### » W873/883

For payloads of 110 kg (243 lbs.) [W873] or 130 kg (287 lbs.) [W883] respectively. The construction elements of the complete robot system is made of steel. This allows for highest stiffness and life expectancy. This unit is especially suitable for the use with large injection molding machines.




### **FASTEST REMOVAL**



The ultra high speed robot series has been developed to achieve the fastest part removal times and allows mold open times of less than 1 second.

In order to constantly achieve these short removal times over the long term, the vertical axis is activated directly over a planetary gear box engaging with a generously dimensioned tooth belt. This guarantees direct transfer of forces as well as minimizing the moving masses. For mechanical absorption of the high acceleration and deceleration forces of up to  $65m/s^2$ , the vertical axis is designed with an extremely torsion stable kick stroke which is internally reinforced with ribs. The vertical axis consists of an aluminum profile which by means of finite element analysis, is designed for the lightest weight and highest stiffness.




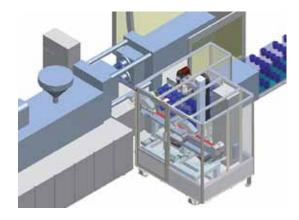
### **ADVANTAGES**

- » Highest productivity of the injection molding machine with the shortest cycle.
- » Minimizes all moving masses for the highest acceleration and deceleration.
- » The moving X-axis is further improving the dynamic of the units.

#### » W837

The larger **W837** model has been developed for fastest horizontal axis motion on molding machines up to 700 tons clamping force. This side entry robot can handle a payload of up to 50 kg for each horizontal axis.



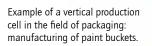


### ROBOTS FOR STACK MOLDS

On the one hand, for the automation of stack molds, robots with 2 vertical axes can be used; here, the construction is done over a fixed demolding axis (W823D). On the other hand – and for the realization of shortes cycle time –, removal systems can be used that are based on teh W837 unit. In this case, the basic system is executed with 2 horizontal axes that are doing the demolding of the parts.

# **PACKAGING SOLUTIONS** with IML Technology


In this field, the WITTMANN customers are focused on the planning and implementation of complete turnkey systems. Here, WITTMANN offers complete automation cells on the basis of horizontal and vertical parts removal units. These systems cover a wide range of use, from rather simple ones to highly complex systems that also include the handling of lids and camera control.











**W837** Complete cell including camera control and stapling unit for food containers.

# **SPRUE PICKERS** Clamping Forces from 25 to 300 Tons

### Wittmann

**WP80** sprue picker: for the removal of sprues and parts from the injection molding machine. The solid construction allows fast movement with low vibration for precise removal.

#### » X-axis (kick-stroke)

- Heavy-duty linear rails and recirculating ball bearings.
- Swivel base to rotate the arm behind the fixed platen for mold changes and locating pin to precisely reposition arm for part removal.
- » Y-axis (vertical stroke) 0-550 mm (21.7") or 700 mm (27.6")
  - Adjustable stroke.
  - Pneumatic shock absorbers.
  - Locking cylinder to prevent the arm from drifting down into the molding in the event of air pressure loss.
  - The Y-axis is also equipped with a heavy-duty switch as an additional interlock before the mold can close. Energy chain for less wear of tubing.
- » Z-axis (pivot)
  - Freely adjustable from 45°-95°.
  - Simple changeover from rear side to operator side placement.

#### » B-axis (90° tooling rotation)

- Rotation is made automatically when pivoting the Z-axis out of the press.
- Mechanical sprue gripper with part monitoring.

#### » Mechanical sprue gripper

- with part monitoring.

#### » Options

- Venturi vacuum with part monitoring.
- Parts gripper with 4 suction cups.



WS80 servo picker for the space-saving removal and separation of sprues.

Untimann

#### » Advantages

- Simple change from one product to another.
- High-dynamic capsuled for entry-times of less than 1 second.
- Capable of being fully integrated into the injection molding machine.

### **ADDITIONAL OPTIONS**

For applications with additional degrees of freedom, WITTMANN supplies optional servo rotational axes around all 3 principle axes. Programming with increments of  $0.1^{\circ}$  ensures extremely fine adjustment.

» Servo A-axis

Allows the wrist flip to independently position the end-of-arm tooling and molded parts, i.e. in the mold area as well as during placement.

» Servo B-axis

Allows rotation of the end-of-arm tooling in the mold area between the fixed and flexible adapter plate and the arbitrary orientation of parts with a flip-down gripper during placement.

» Servo C-axis

Allows removal of molded parts from the moving as well as the fixed mold halves and the arbitrary presentation to downstream equipment.

- » Advantages
  - Compact mechanical design minimizes mold open.
  - Highly dynamic servo motors and precise planetary gearboxes enable extremely fast movements.



### CONTROL OF DOWNSTREAM EQUIPMENT

The universal WITTMANN **TeachBox R8.3** robot control systems provide multiple enhancements and interfaces for the integration of peripheral and downstream equipment. This increases the performance of the overall system and allows central access to all functions via the robot **TeachBox**.

#### **Examples of interfaces**

- » Up to 8 independent signals for programmable conveyor indexing.
- » Control of up to 32 vacuum and simultaneously 32 gripper circuits for the realisation of complicated end-of-arm tooling functions.
- $\,$  » Extensions of the control with decentralized I-/O modules on the robot and in the control cabinet.
- » Connection of external decentralized I-/O modules via CAN-Bus.
- » Mirroring of the **TeachBox** across Intranet/Internet via VNC.
- » Email function.
- » **R8** CLI Interface for connection with ERP system.













# Technical Specifications

### Willmann

	Payload	Fixed X-axis	Movable X-axis	Single Y-axis	Telescopic Y-axis	Z-stroke	X-stroke	Y-stroke
	[kg]					[mm]	[mm]	[mm]
W808	3	yes	-	yes	-	1,250-2,000	440	600-1,000
W818	6	yes	-	yes	-	1,250-2,500	420-620	800-1,200
W818T	6	yes	-	-	yes	1,250-2,500	390-590	800-1,000
W821	12	-	yes	yes	-	1,250-4,000	350-550	800-1,400
W822	15	-	yes	yes	-	1,250-4,000	350-550	1,000-1,400
W823	12	-	yes	-	yes	1,250-4,000	350-550	800-1,400
W828	12	yes	-	yes	-	1,500-3,000	905-1,105	1,200-1,400
W831	12	-	yes	yes	-	2,000-5,000	800	1,000-1,400
W832 pro	30	-	yes	yes	-	2,000-6,000	500-900	1,200–1,600
W833 pro	20	-	yes	-	yes	2,000-7,000	500-900	1,200-1,800
W842 pro	30	-	yes	yes	-	2,500-9,000	1,200-1,400	1,400-1,600
W843 pro	30	-	yes	-	yes	2,500-9,000	1,200-1,400	1,600-2,600
W853 pro	40	-	yes	-	yes	2,500-9,000	1,200-1,500	2,000-2,600
W863 pro	60	-	yes	-	yes	3,000-9,000	1,200-2,000	2,400-3,000
W873	110	-	yes	-	yes	5,000-9,000	2,000	2,800-3,600
W883	130	-	yes	-	yes	5,000-9,000	2,000-3,000	2,800-3,600
W821 UHS	3	-	yes	yes	-	1,500-2,500	500	800-1,200
W832 UHS	7	-	yes	yes	-	2,000-4,000	500-900	1,200–1,600
W833 UHS	5	-	yes	-	yes	2,000-4,000	500	1,200-1,400



### WITTMANN Kunststoffgeräte GmbH

Lichtblaustrasse 10 1220 Vienna | Austria Tel.: +43 1 250 39-0 info.at@wittmann-group.com

www.wittmann-group.com